Agenda Item 4 - General Manager's Report September 20, 2023



General Manager's Report

- Contracts/Procurements over \$100K
- Ridership
- Pathway Counts
- Three-Car Train Threshold
- Free Youth Summer Program
- Pathway Wayfinding Update
- Caltrans Planning Grant
- SMART Rider Alerts
- SMART Connect
- Questions



Contract/Procurements over \$100K

| AMENDMENTS / CHANGE ORDERS | | | | | | | | |
|----------------------------|---|--------|--|---------------------|---------------|--|--|--|
| CONTRACT #/PO# | COMPANY NAME | ACTION | DESCRIPTION | AMOUNT INCREASED | NEW AMOUNT | | | |
| 1/ 11) (11/ /) 1 | DeAngelo Contracting Services, Inc. | | Vegetation Control Services along SMART Right-of-Way | \$72,000.00 | \$175,000.00 | | | |

- Amendment No. 2 to Contract No. OP-SV-21-019 DeAngelo Contracting Services, Inc. – Contract is for vegetation control services along SMART's right-of-way
- This amendment increases the not-to-exceed amount by \$72,000 for a new total contract not-to-exceed amount of \$175,000
- This amendment utilizes the final option to extend the contract for an additional year and increases the not-to-exceed amount to cover the final year of service
- SMART will be re-procuring this service following this final year



Contract/Procurements over \$100K

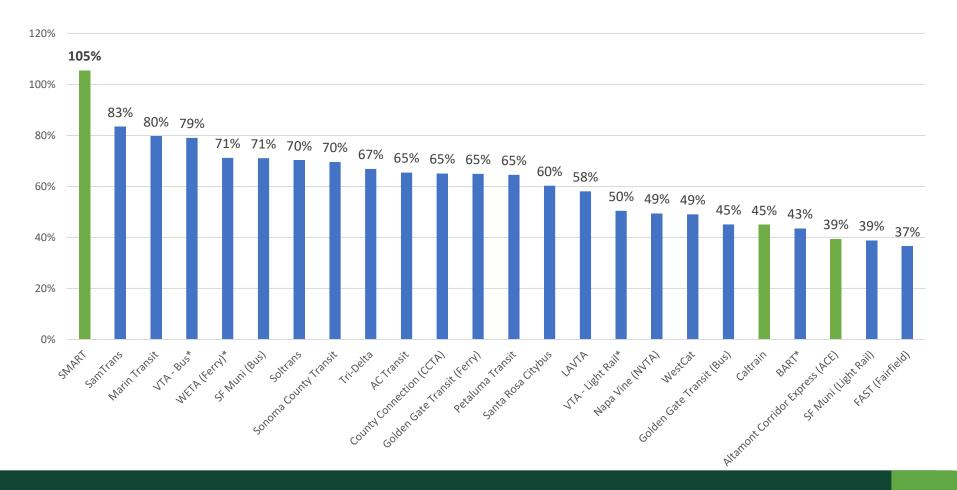
| CONTRACT | COMPANY NAME | ACTION | DESCRIPTION | AMOUNT | NEW |
|------------------|----------------------|----------------------|---------------------------------|-------------|----------------|
| # / PO # | COMPANY NAME | ACTION | DESCRIPTION | INCREASED | AMOUNT |
| CV-BB-23- 002 | Ghilotti Bros., Inc. | Change Order No. 001 | Construction of Non-Motorized | \$53,475.00 | \$3,490,399.00 |
| | | | Pathway from McInnis Parkway to | | |
| | | | Smith Ranch Rd. | | |

- Change Order No. 001 Agreement No. CV-BB-23-002 Ghilotti Bros, Inc.
- This work is related to the construction of the non-motorized pathway from McInnis Parkway to Smith Ranch Rd project
- This change order modifies the scope to install additional fencing and vegetation removal required by the California Fish and Wildlife Salt Marsh Harvest Mouse permit
- This action increases the contract not-to-exceed amount by \$53,475 for a new total contract not-to-exceed amount of \$3,490,399

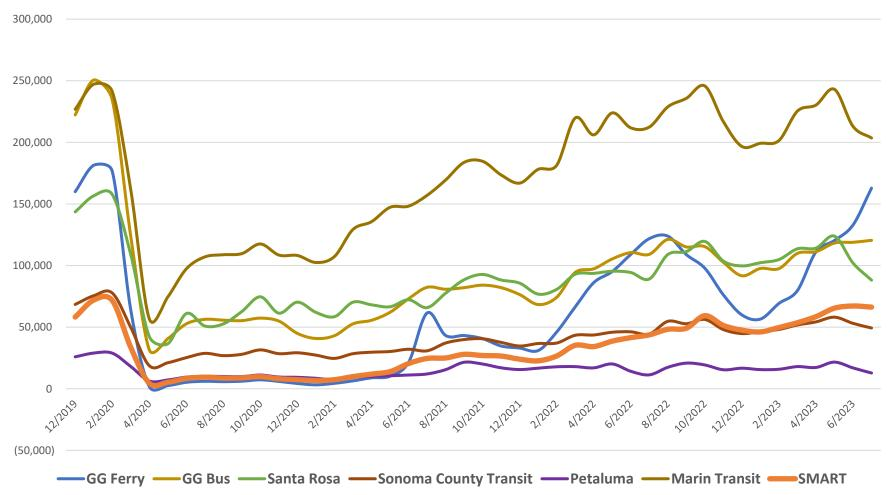


Ridership Recovery (July 2019 v July 2023)

SMART had the highest ridership recovery ratio in the Bay Area for the fifth month in a row.

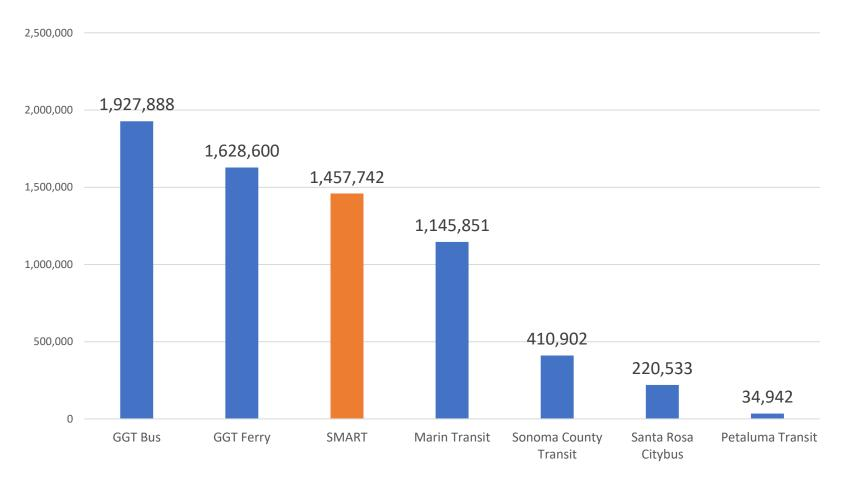


North Bay Monthly Ridership (July 23)





July North Bay Passenger Miles (Estimate)



- Note: 2022 avg trip length used to calculate passenger miles
 - Ridership * Trip Length = Passenger Miles



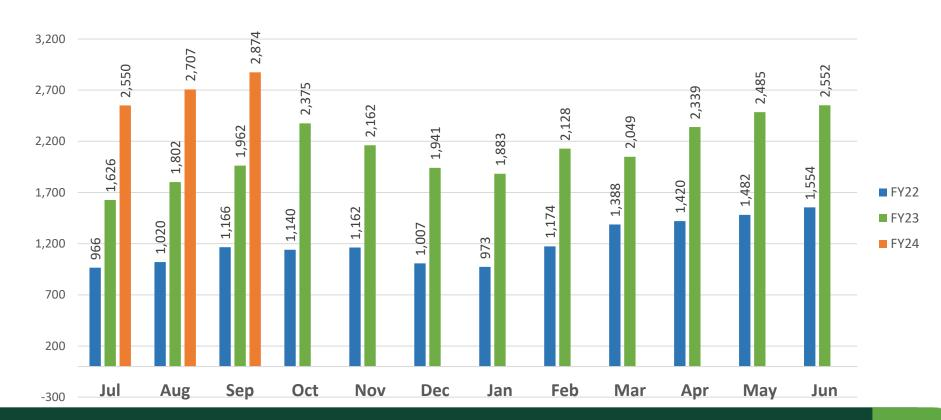
Average Weekday Ridership

August Average Weekday ridership: 2,707

14% higher than August 2019

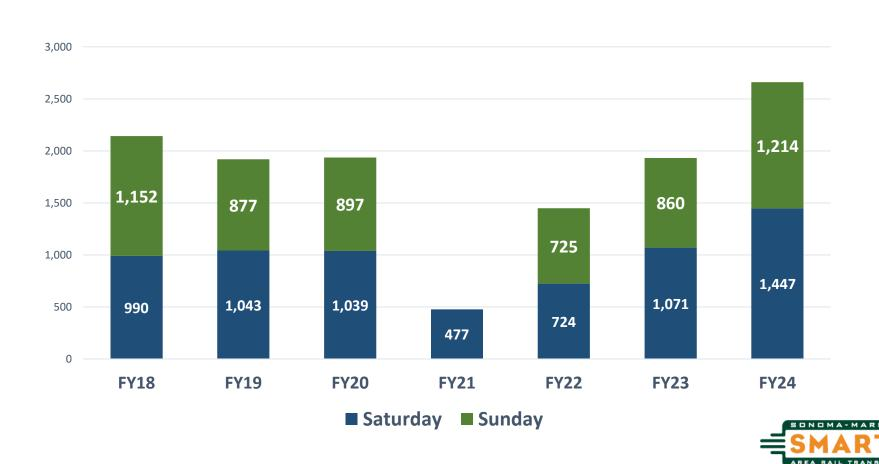
September Avg Weekday ridership to date: 2,874

10% higher than September 2019



Average Weekend Ridership

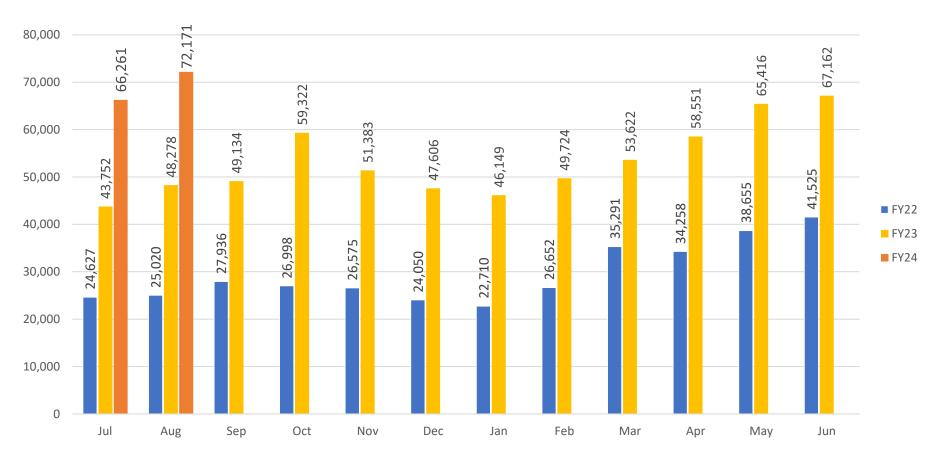
Weekend ridership for FY24 to date exceeding pre-COVID.




Monthly Ridership

August Ridership = 72,171

- 1,587,762 passenger miles
- up 49% over August 2022 and 10% over August 2019



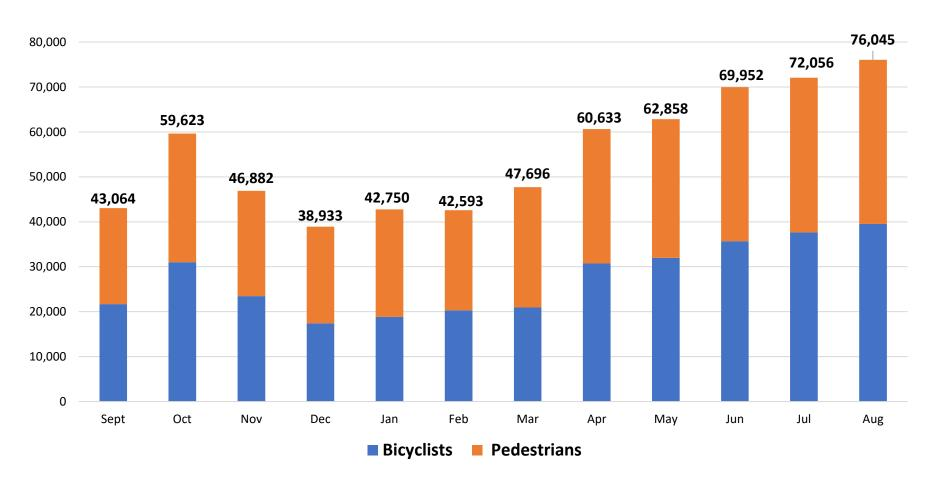




Ridership Recovery



Pathway Counts: September 2022 - August 2023



- August 2023 = 76,045 pathway users
- Over 660,000 counted for the 12-month period.



Three-car Train Threshold

- SMART monitors train loads daily
- Threshold for adding a 3rd car:
 - 61 seated + 20 standees per car
 - 162 total for 2-car train
 - 12 bikes per car
 - Crowding > 50% of trips in 30 days



- Average 13 bikes per car
- Average 97 passenger peak (2car)
- Max load of 123 passengers
- Does not meet threshold





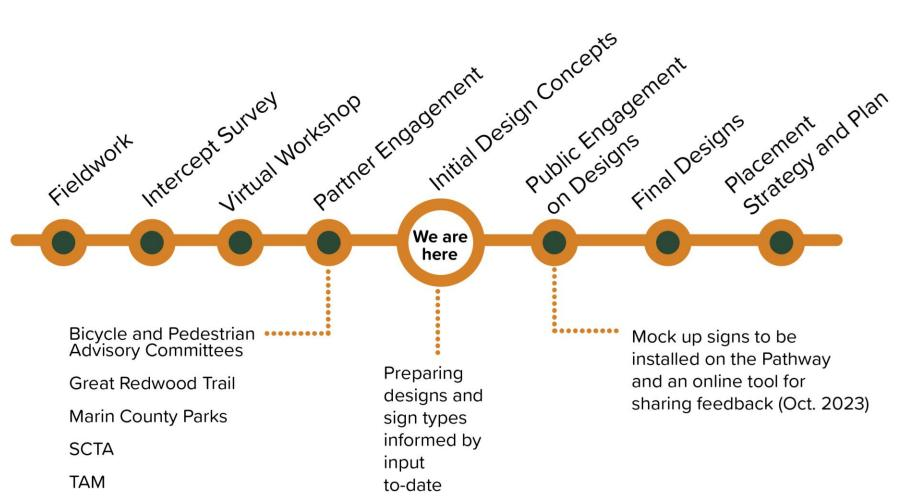
Free Youth Summer Program

- SMART carried 31,573 youth riders on the Free Summer Youth Program, over 150% higher than last summer and the summer pre-COVID
- Summer Youth Ridership for partner agencies:
 - Sonoma County Transit 24,854 youth riders, up 78% over 2022
 - Santa Rosa CityBus 82,503 youth riders, up 16% over 2022 (free fares), 49% over 2019
 - Marin Transit 104,897 youth riders, 5% up over 2022; most youth already ride free





Pathway Wayfinding





SMART's Economic Impact and Quality of Life Assessment

Awarded \$400,000 in Caltrans Sustainable Transportation Planning Grant Funds

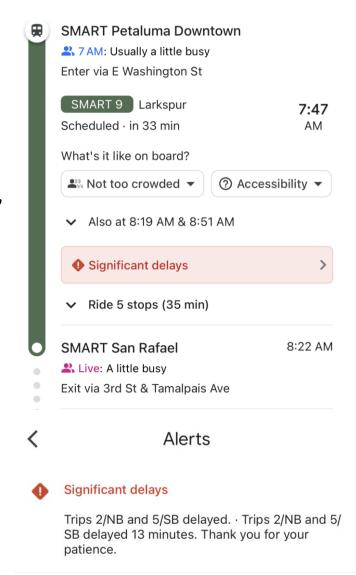
- Will look at SMART's impact on:
 - The Economy
 - Mobility
 - Land Use
 - The Environment
 - Safety and Public Health
 - Accessibility and Equity

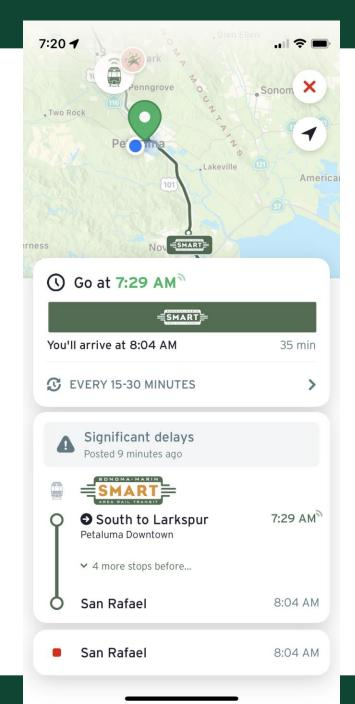
- Board resolution to permit SMART to enter into a grant agreement with Caltrans
 - On today's consent agenda
- Starts January 2024

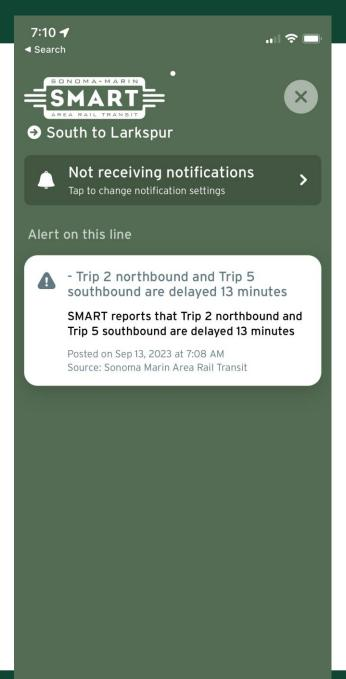


SMART Rider Alerts

- In addition to Nixle, SMART now provides rider alerts regarding incidents or delays on Google Maps, Apple Maps, and the Transit App
- When riders plan a trip on Google/Apple, or select SMART on the Transit App, they can see information about delays, incidents, holidays, schedule changes, etc.
- This information is also posted on Twitter







Connect Shuttle Marketing

- New Bus Stop signs at the Airport
- Banner Ads on Press Democrat and Marin IJ sites
- New Video Ad for Airport Screens









Connect Shuttle Marketing

September Harvest Magazine Ad



Questions?



