FY 2023/2024 Budget Workshop May 3, 2023



Contents

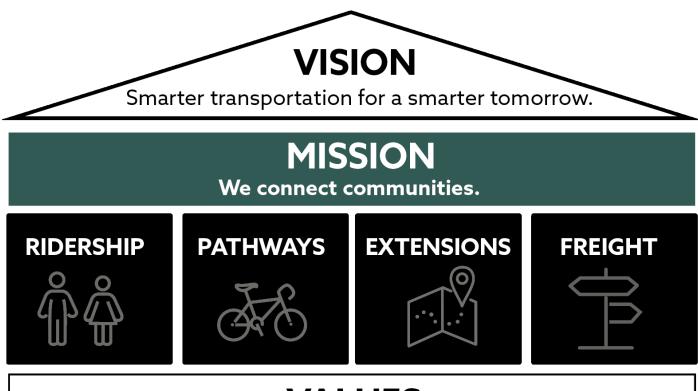
- Vision and Mission
- Objectives and Strategies
- Revenues Passenger
- Expenditures Passenger
- Revenues Freight
- Expenditures Freight
- Next Steps



Vision and Mission



Vision and Mission



VALUES

Safety Integrity Stewardship Continuous Improvement



Strategies - Ridership

- Implement Micro-Transit Pilot Program at the Airport Station
- Additional Evening Service
- Additional Event Service Based on Demand
- Work with Transit Providers to improve Bus/Ferry Connections
- Allow Overnight Parking at SMART Park-n-Ride Lots
- Reprice Monthly Pass for 3-Day Work Week
- Implement Aggressive Marketing Plan
- Pursue Grant for Quality-of-Life Study
- Free K-12 Summer Program
- Public Information Display Signs at Platforms
- Closely Monitor System/Ridership and Adjust as Necessary



Strategies - Pathways

- Construct funded segments of the Pathway
- Continue to design and permit pathways
- Publish updated Pathway maps
- Develop and implement wayfinding program



Strategies - Extensions

North Extension to Cloverdale:

- Design and Build Portions that are Funded
- Continue to Seek Federal and State Capital Grants

East/ West:

- Continue participation in Highway 37 corridor activities
- Work with partners to incorporate rail into the project
- Complete Caltrans rail service plan analysis
- Partner with Caltrans and FRA Corridor ID Program through SMART East-West project development and subsequent phases

Strategies - Freight

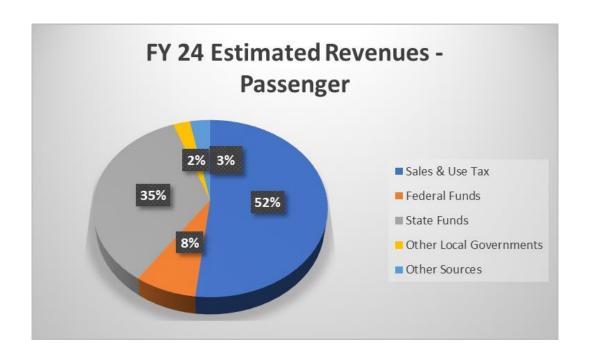
- Increase annual revenue by \$500,000+
- Decrease expenditures by \$100,000+
- Secure funding for capital/SGR improvement (\$8.2 million)
- Market freight and storage opportunities at SMART
- Leverage storage track at Schellville and Burdell
- Promote transload opportunities at Victory Station (Schellville)
- Acquire new business
- Examine freight tariffs and consider increasing fees
- Reduce car hire fees
- Manage maintenance requirements
 - Bridges, tracks, crossings, equipment, etc.



Revenues - Passenger



Estimated Revenues - FY 2024





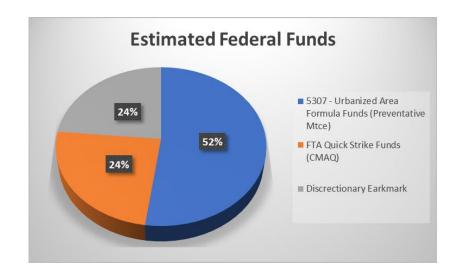
Revenues – Sales and Use Tax

- Current Forecast FY 24 \$51,103,000
 - FY 23 Forecast was \$51,090,000
 - Flat for FY 24
 - Reflects slowing in the economy
- Previous Growth Rates
 - FY 21 12.9%
 - FY 22 11.5%
 - FY 23 4.1%
- Recession Scenario
 - \$49,148,000 decrease of 3.8% or \$1.95 million



Revenues - Federal

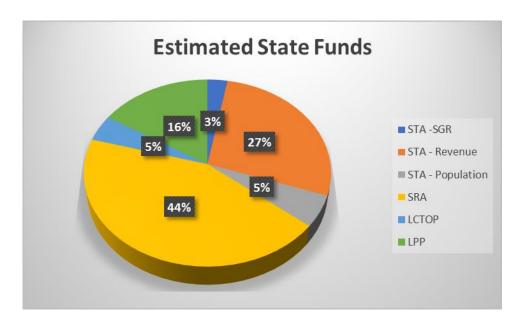
- 5307 Urbanized Area Formula Funds
 - Utilized for preventative maintenance - \$3,997,642
- FTA / Quick Strike Funds
 - Pathway \$1,857,999
- Discretionary Earmark
 - Windsor to Healdsburg -\$1,800,000





Revenues - State

- STA State of Good Repair
 - \$330,712
- STA State Transit Assistance
 - \$3,170,013
 - Revenue Based
- STA State Transit Assistance
 - \$629,067
 - Population Based
- SRA State Rail Assistance
 - \$5,026,754
- LCTOP- Low Carbon Transit Operating
 - \$520,218
- LPP Local Partnership Program
 - \$1,857,999





Revenues – State – Project Specific

- Windsor Extension
 - AHSC Affordable Housing and Sustainable Communities
 - Total grant \$5,000,000
 - FY 24 \$1,093,230
 - SCC Solutions for Congested Corridors
 - Grants to be announced in June
 - \$30,000,000 requested
 - \$6,559,379 budgeted in FY 24
 - ITIP Interregional Transportation Improvement Program
 - \$10,000,000 awarded
 - \$2,186,460 budgeted in FY 24
- Windsor to Healdsburg
 - RM3 Regional Measure 3
 - \$40,000,000 available
 - \$3,200,000 budgeted in FY 24



Revenues – State – Project Specific

- Petaluma North Station
 - TIRCP Transit and Intercity Rail Capital Program
 - \$9,521,187 total grant
 - \$3,546,955 budgeted in FY 24
- McDowell Crossing
 - TIRCP Transit and Intercity Rail Capital Program
 - \$578,813 available and budgeted in FY 24
- Sonoma County Pathway
 - ATP Active Transportation Program
 - \$10,756,925 total grant
 - \$5,210,927 budgeted in FY 24



Revenues – State – Project Specific

- Quality of Life and Economic Impact Assessment
 - RMRA Road Maintenance and Repair Act
 - \$400,000 grant pending announcement in June 2023



Revenues – Local Governments –Project Specific

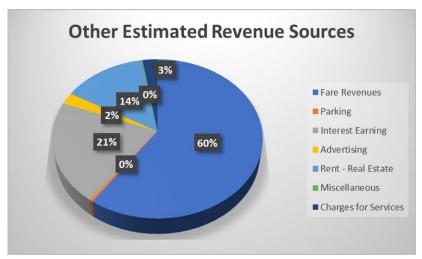
Petaluma North Station:

- City of Petaluma
 - \$2,000,000 all budgeted in FY 24
- Sonoma County Transportation Authority
 - Measure M \$2,000,000 total
 - \$480,108 budgeted in FY 24
 - \$1,519,892 budgeted in FY 23



Revenues – Other SMART Sources

- Fare Revenues
 - \$1,803,384
 - Based on ridership of 653,400 and average fare of \$2.76
- Parking
 - \$15,000
 - Estimate for overnight parking
- Interest
 - \$627*,*926
- Advertising
 - \$70,000
- Leases
 - \$423,721
- Miscellaneous
 - \$5,659
- Charges for Service
 - \$75,637

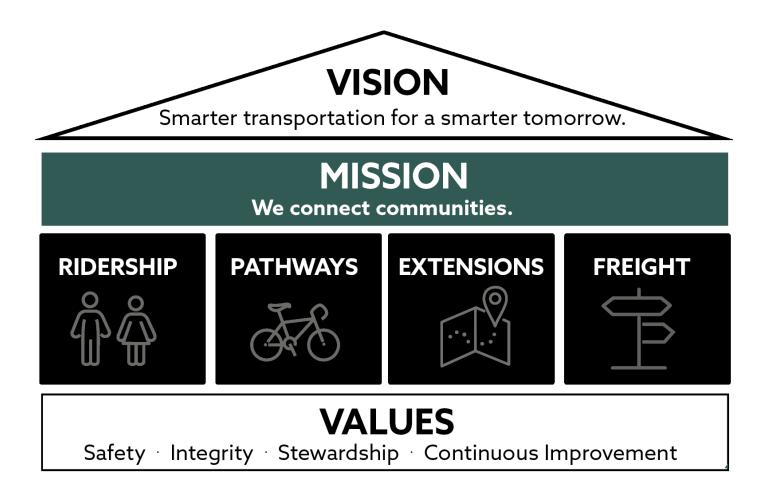




Expenditures - Passenger



4 Pillars (Ridership, Pathways, Extensions, Freight)





Ridership

Revenue Impacts

- ✓ Allow Overnight Parking at SMART Parkn-Ride Lots
- Reprice Monthly Pass for 3-Day Work
 Week
- ✓ Free K-12 Summer Program

Expenditures

- ✓ Implement Micro-transit Pilot Program at the Airport Station
 - Budgeted \$500,000 for first and last mile
- ✓ Implement Aggressive Marketing Plan
 - Increased budget by \$25,000
 - Website upgrade and redesign \$150,000
- ✓ Quality of Life & Economic Impact Assessment
 - \$400,000 grant pending
- ✓ Public Information Display Signs at Platforms
 - Budgeted \$250,000
- ✓ Additional Evening Service
- ✓ Additional Event Service Based on Demand



Expenditures - Ridership

- Convert One (1) Signal Technician Position to a Vehicle Maintenance Supervisor
 - 24/7 with three (3) shifts
 - · Currently have shifts that are not covered
- Three (3) New Engineer/ Conductor Positions
 - Will be used as flex positions
 - Will allow us to continually recruit and limit the impact of vacancies in this area
- Bike Locker Upgrades
 - \$16,000
- Fare collection fee increases \$216,000 up 10%
 - Increased ridership
 - Implementation of Clipper 2
- Customer Service Support Software
 - \$4,500
- EV Charging Stations at San Marin and Hamilton
 - \$150,000



Pathways

- ✓ Construct funded segments of the Pathway
 - McGinnis to Smith Ranch Pathway \$4,835,333
 - Hannah Ranch to Vintage Way Pathway \$246,466
 - Guerneville Road to Airport Blvd Pathway \$1,429,430
 - Sonoma County Pathways \$6,513,660
- ✓ Continue to design and permit pathways
 - Marin-Sonoma Pathways \$1,603,744
 - Marin Pathways \$4,098,301
 - Puerto Suello to San Pedro Road \$708,277
- ✓ Develop and implement wayfinding program
 - Fabrication and Installation \$150,000



Extensions

- ✓ Santa Rosa to Windsor
 - \$10,000,000
- ✓ Windsor to Healdsburg
 - \$5,000,000
- ✓ Petaluma North Station
 - \$6,027,063
- ✓ McDowell Crossing
 - \$778,141



Expenditures – Pathways and Extensions

- Administration
 - One (1) New Procurement Position
 - Senior Buyer
- Engineering
 - Convert one (1) position from Associate Engineer to Assistant Engineer (Existing position)
 - One (1) New Assistant Engineer
 - One (1) New Junior Engineer



Efficiencies

- Commercial Drivers License and Hi-Rail Inspection Training
 - \$18,500
- Software
 - Oracle Projects and Grants Implementation and Licenses
 - One time implementation \$200,000
 - Ongoing licenses \$82,000



Compliance

- Operations
 - One (1) New Parts Clerks
 - Currently have two (2) positions
 - Based on workload
 - One (1) New Inventory Manager/ Asset Management Specialist
 - Need centralized point of contact for purchasing, inventory, and asset tracking
- EEO consultant Plan update required



Other Capital and State of Good Repair

- Track, MOW, and Facilities
 - \$545,300
- Non-Revenue Vehicles
 - Price Increases FY 24 \$159,000
 - Advance FY 25 \$530,000
- Equipment
 - \$69,500
- Information Technology
 - \$235,400
- DMU's
 - \$1,785,000



Expenditures – Salaries and Benefits

- Pay Increases
 - Represented Employees
 - Consistent with Collective Bargaining Agreements (CBA)
 - Non-Represented Employees
 - 3% COLA effective 1st full pay period in July (July 28th Pay Day)
- Benefits
 - Overall Increase of 10%
 - Formalize Tuition Reimbursement
 - Up to \$2,500 per year/ employee
- Classification and Compensation Study
 - Still finalizing results
 - Expectation of title changes and limited classification changes



Expenditures – Services and Supplies

- Utilities
 - Increased by 7%
 - \$775,520 to \$830,120
- Insurance
 - Increase by 18%
 - \$2,361,764 to \$2,795,395



Revenues - Freight



Revenues

Revenues	
State Shortline Grant	\$ 740,000
Freight Movement Fees	\$ 1,000,000
Storage Fees	\$ 4,800
Leases	\$ 415,000
45(g) Tax Credit	\$ 239,190
Total Revenues	\$ 2,398,990





Strategies - Freight

In Progress

- Increase annual revenue by \$500,000+
 - State Short-line Grant is still pending approval
 - \$1,249,000
 - 50% match
 - Expecting \$1,307,711 in revenues to roll-forward from FY 23
- Secure funding for capital/SGR improvement (\$8.2 million)
- Market freight and storage opportunities at SMART
- Leverage storage track at Schellville and Burdell
- Promote transload opportunities at Victory Station (Schellville)
- Acquire new business
- Examine freight tariffs and consider increasing fees



Expenditures - Freight



Expenditures

- ✓ Decrease expenditures by \$100,000+
 - Decreased by \$335,000
- Manage maintenance requirements
 - Bridges, tracks, crossings, equipment, etc.
- Reduce car hire fees
 - Still working on

Account Description	FY 2	4 Requested Budget
Cost Allocation - Salaries & Benefits	\$	59,975
Insurance	\$	73,704
Maintenance of Equipment	\$	33,250
Maintenance of Radios	\$	2,034
Maintenance of Signals	\$	15,000
Maintenance of Revenue Vehicles	\$	95,000
Maintenance of Facilities	\$	25,000
Maintenance of Railway	\$	60,000
Training & Travel Expense	\$	10,000
Permits/ Fees	\$	110,000
Rental/ Leases - Equipment	\$	55,000
Mileage Reiumbursement & Auto Tolls	\$	2,500
Contract Services - Administrative	\$	223,206
Communications	\$	15,000
Uniform Expense	\$	5,000
Fuel and Lubricants	\$	115,000
Memberships	\$	1,000
Miscellaneous Expense	\$	102,500
Small Tools and Equipment	\$	15,000
Computer Software	\$	33,640
Utilities	\$	15,000
Cost Allocation - Services & Supplies	\$	104,120
	\$	1,170,929



Projects

Working on highest priority improvements:

Account Description	FY	24 Requested Budget
Brazos Branch - Phase II	\$	440,000
Tie Replacement	\$	50,000
Grade Crossing Repair	\$	100,000
	\$	590,000



Next Steps



Next Steps

- Incorporate Feedback as Appropriate from Workshop
- Board Meeting on May 17th
- Draft Budget Published for Public Review
- COC meeting on May 24th
- Incorporate comments
- Present Budget for Board Approval June 21st



